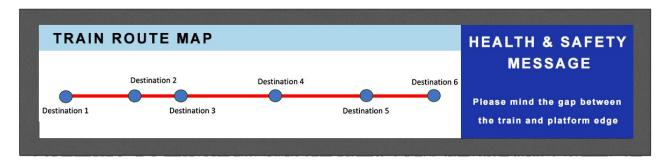
ASERIES

Enhanced Passenger
Display Solutions



28" Digital Passenger Display





AD Series on board Enhanced Digital Display Screens are designed to deliver maximum value for Public Transport passengers, providers, operators and manufactures

- Specially designed for the public transport environment.
- providing an enhanced passenger experience.

Key Features

750 Nits

Brightness



Provided in framed and frameless configuration

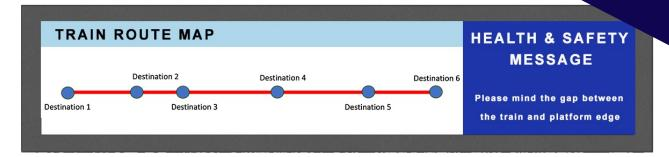


24 Hour Commercial Use



SERIES

Specifications





Overview

AD Series on board Enhanced Digital Display Screens are designed to deliver maximum value for Public Transport passengers, providers, operators and manufactures

- Specially designed for the public transport environment.
- providing an enhanced passenger experience.

Benefits

- High brightness for bright conditions
- Less than 1mm Pixel Pitch V x H
- 1920px as standard Resolution
- Flexible Mounting options
- Framed or embedded (frameless) configuration
- Clear high definition passenger information
- Full colour can support video graphics
- Display a wide range of media from
- images to animations, videos audio and graphic displays
- Lightweight, can be easily accommodated.
- Fast to update, easy to read
- Additional advertising space

28" Digital Passenger Display


Key Features

750 Nits

Brightness



24 Hour Commercial Use



Provided in framed and frameless configuration





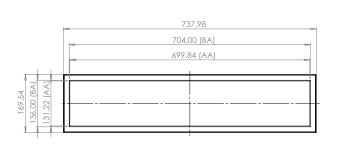


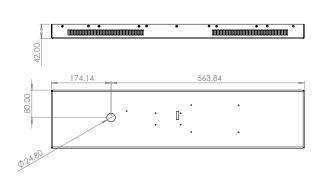
Model #	BMES280-750MU-01
DIAGONAL Display SIZE (Inch's)	28
RESOLUTION (Pixel's)	1920 X 360
BRIGHTNESS (nits)	750
BRIGHTNESS (nits) options available - upgra	ided / downgraded on request
PIXEL PITCH VxH (mm)	0.360 x 0.122
CONTRAST RATIO	12000:1
ASPECT RATIO	16:3
COLOURS	16.7M
RELIABILITY	50000 POH
VIEWING ANGLE (V/H)	178°/178°
INTERFACE Serial Link Monitor	Power, HDMI IN, Serial and USB on 500mm leads
VISIBLE AREA (mm)	700 x 131
Embedded WIDTH (mm)	737.98
Embedded HEIGHT (mm)	169.54
Embedded DEPTH (mm)	42
Embedded WEIGHT (KG Approx)	3.6
Framed WIDTH (mm)	750
Framed HEIGHT (mm)	175.34
Framed DEPTH (mm)	50
Framed WEIGHT (KG Approx)	4.815
OPERATING VOLTAGE	24-30 DVC
POWER CONSUMPTION (Approx)	35W
1 SWER CORSON HOR (Approx)	

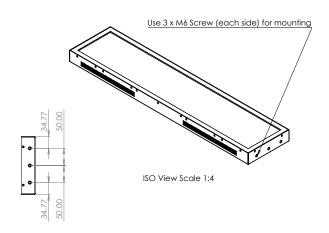


Specifications

28' Digital Passenger Display – Embedded







* Specification are subject to change.




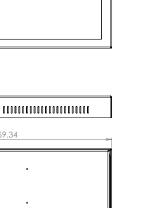


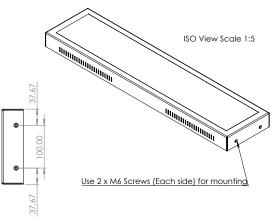


Specifications

28' Digital Passenger Display – Framed







* Specification are subject to change.



